

SEC AREA 8 ADVENTURERS



LITTLE LAMBS E-CAMP PACK



During this camp you will receive the following awards:



## Bible Friends Award



1. Listen to a book about Bible friends.


Title				=====		
	^	u like the	^			
2. Sing a sor	======================================	= = = = = = = = = = = = = = = = = = =	=====	=======================================		
The name of the song I sang was						
3 Dlay a can	na about Pibla f	Fnianda				

Play a game about Bible friends.

The name of the game I played was

### 4. Make a Bible friend craft

- Colour in the different bible friends and draw yourself in the gap. Don't forget to decorate the frame too!



## My Friend Jesus Award



1. Listen to a book about Jesus.

Title .....

Did you like the story?











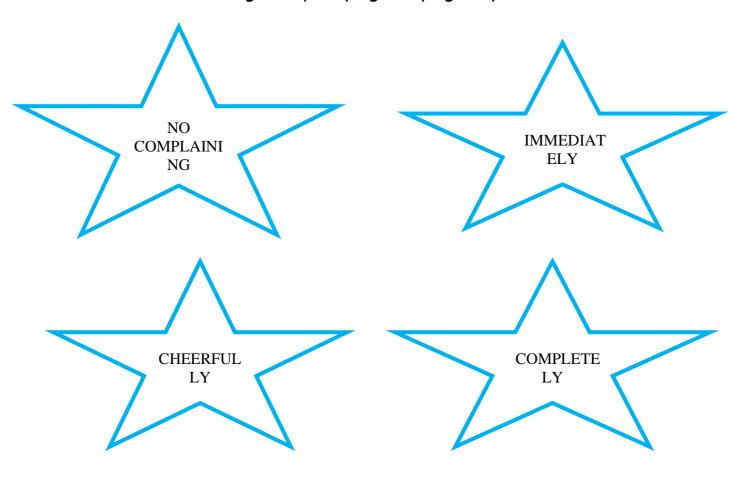
2. Sing a song about Jesus.

The name of the song I sang was

3. Play a game about Jesus.

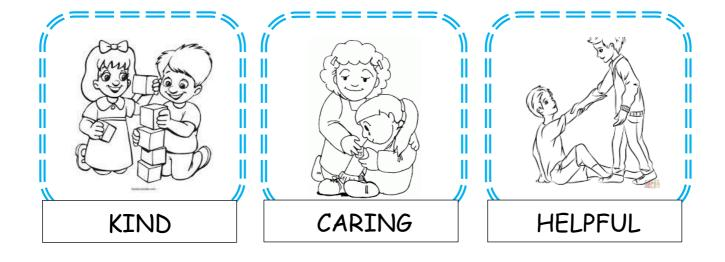
The name of the game I played was

4. Learn how Jesus grew up helping/obeying his parents.



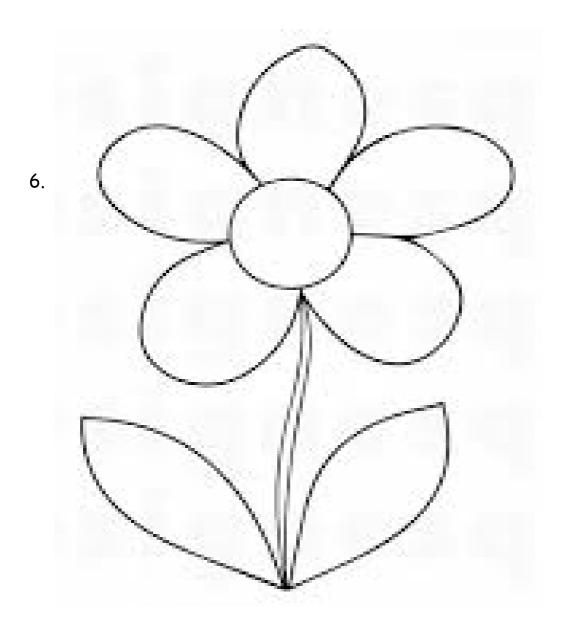
- 5. Learn to be friends with peers as Jesus was.
  - Colour in the pictures!

## To be a good friend I should be...



### Make a friend craft

- Cut out the labels and stick them on the petals



SHARE

HELP OTHERS TAKE TURNS

BE KIND

SAY SORRY

### Little Boy Jesus Award

1. Listen to a book about little boy Jesus.

Title .....

Did you like the story?



2. Sing a song about little boy Jesus.

The name of the song I sang was

.....

3. Play a game about little boy Jesus.

The name of the game I played was

### 4. Make a little boy Jesus craft

- Colour in the picture of little boy Jesus leaving church!



## Special Helper Award



1. Listen to a book about being helpful.

Title .....

Did you like the story?



2. Sing a song about being helpful.

The name of the song I sang was

3. Play a game about being helpful.

The name of the game I played was

4. Make a craft about being helpful.

.....

- I can help at home by tidying my toys. Make a box out of and old cardboard box and decorate it how you like. Don't forget to take a picture!



- 5. Help a family member with a special chore for one week. (i.e., feed a pet)
  - Colour a star for each day you do a special chore

MONDAY	
TUESDAY	
WEDNESDAY	
THURSDAY	
FRIDAY	
SATURDAY	
SUNDAY	

### Creation

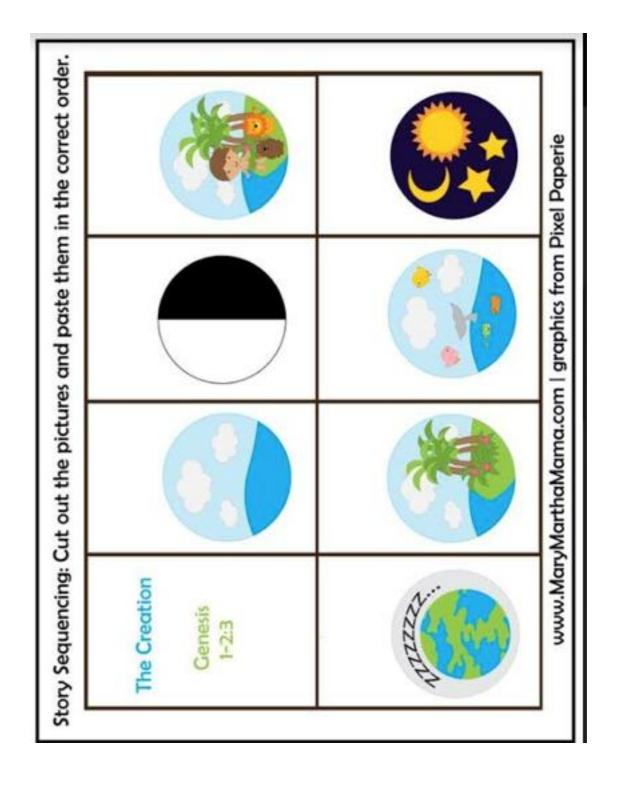
Listen to a story about creation and write three things I've learnt.

Title ..... Did you like the story? I learnt

The name of the song I sang was

A creation activity

The name of the activity I played was





### Zoo Animals Award


- 1. Take a trip to the zoo, if possible, or watch a video or movie about a zoo
  - Circle what you did!


I visited the zoo

I watched a video

I watched a movie

- 2. What animals did you see?
  - Colour in the animals you saw!








Elephant

Lion

Giraffe





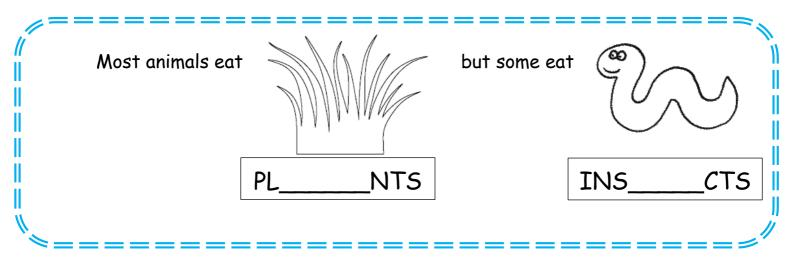


# Monkey

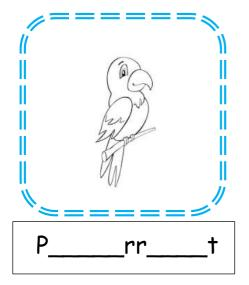
Bear


Zebra

- 3. What kind of food did most of them eat?
  - Colour in the pictures and fill in the blanks



- 4. Did you see any birds? If so, what were they? Name them
  - Colour in the birds you saw and fill in the blanks









Pea \_ock

5. Draw or colour two thi	ings you saw at	the zoo		
5. Who made everything the Bible? If so, where		zoo? Can yo	u find the an	swer in
	made e	verythi	ng in the	2 <b>Z</b> 00

In Genesis 1:25 it says
"God made all sorts of wild animals and small animals, each able to produce offspring of the same kind. And God saw that it was good.


### Community Helpers Award



1. Listen to a story about community helpers

Title .....

Did you like the story?



2. Pretend to be community helpers.


I pretended to be a


3. Play an action game using community helpers' skills.

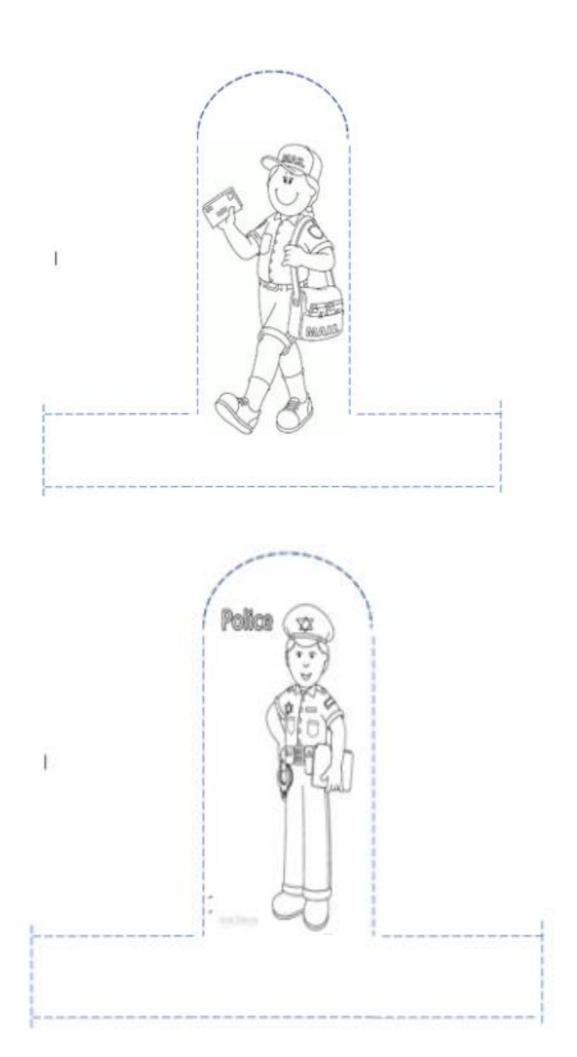
The name of the action game I played was

4. Complete an art project about community helpers

 Make finger puppets of your favourite community helpers. Colour in the pictures and cut around the dotted line!







### Woolly Lambs Award



1. Listen to a book about lambs.



1. Say three things you learned about lambs.

One of the three things I learnt about lambs is that they are

2. Play a game about lambs.

The name of the game I played was

- 3. Make a lamb craft.
  - Stick your creation below!

## Healthy Foods Award

1. Listen to a book about healthy foods.

Did you like the story?

2. Say three things you learned about healthy foods.

One of the three things I learnt about healthy food is that it helps my body

3. Play a game about healthy foods.

The name of the game I played was

......

### 4. Make a healthy foods chart.



Can you eat all 5 colors every day? Each color is beautiful and filled with different vitamins to make you strong!

Monday	red	arange	gelline	green	blue
Tuesday					
Wednesday					
Thursday					
Friday					
Saturday					
Sunday					

Yummy Mummy Kitchen

### Healthy Me Award

1.	Listen	to a	story	about	being	healthy
			,			,

Title .....

# Did you like the story?



2. Say three things you learned about being healthy.

One of the three things I learnt about being healthy is that exercise makes my muscles

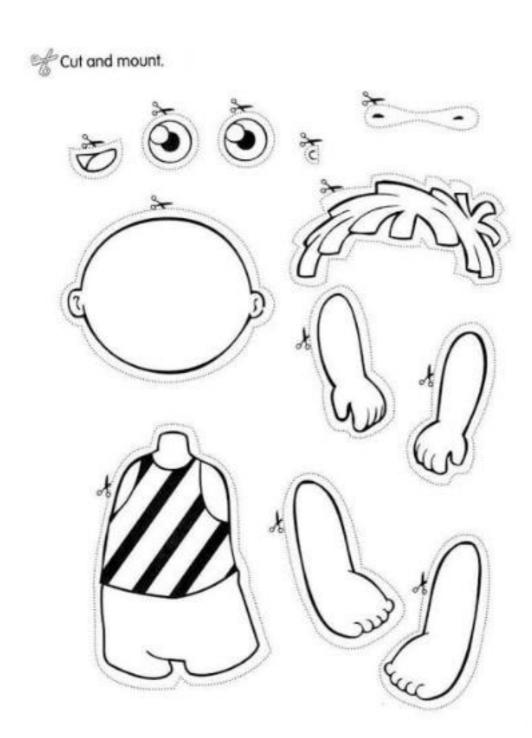
3. Play an action game about being healthy.

The name of the game I played was

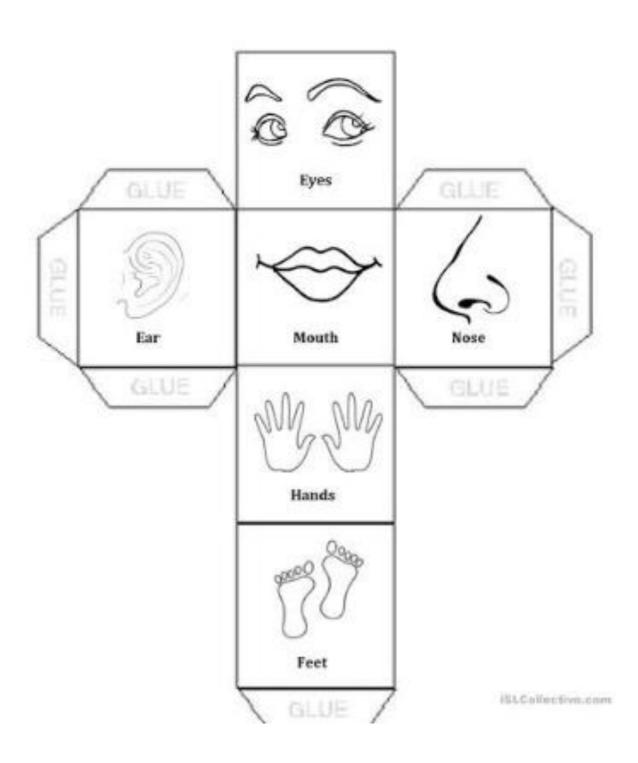
•••••••••••

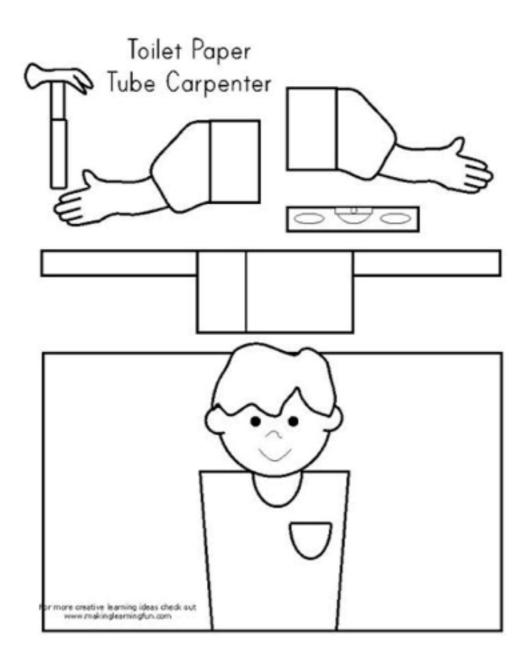
# 4. Complete an art project about being healthy

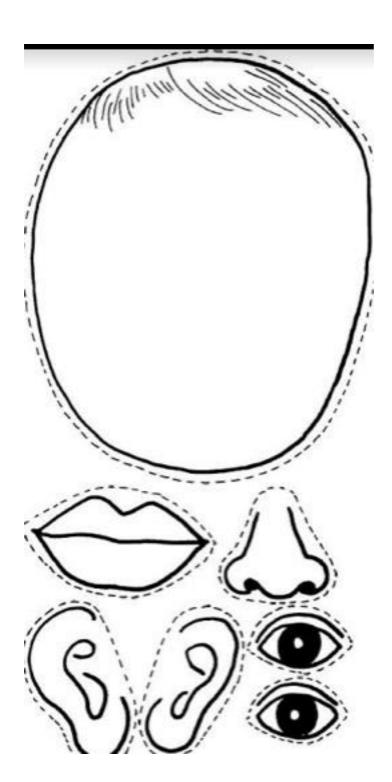
- Choose one of the crafts below



### Create your own body parts cube - Colour, cut and glue!!








### ABC's Award



1. Listen to a book about the alphabet

Title .....

Did you like the story?



2. Sing a song about the alphabet

The name of the song I sang was

3. Play a game about the alphabet

The name of the game I played was

............

### 4. Make an alphabet craft

To make your alphabet mobile here's what you need:

Alphabet flash card template

Ribbon or string

Paint

Markers

Crayons

Card for backing or better yet if you have one a laminator to laminate each card.

PVA glue

Scisors

A hanger - wrapped with ribbon / or other fabric.

### Instructions:

- Print the letters / flashcards
- Use a hole punch to make holes near the top of your flashcard
- String the letters on by sticking them or using a punch. (cut your ribbon or strings in different lengths to add interest to your mobile)
- Don't forget to take a picture!

### Numbers Award



1. Listen to a book about numbers 1-20.

Title .....

Did you like the story?



2. Sing a song about numbers 1-20.

The name of the song I sang was


3. Fair a game about numbers 1-20.

The name of the game I faired was

......

### 4. Make a numbers 1-20 craft.

- Cut, colour and make your own counting caterpillar



## My Family Award

1. Sing a song about families

## The name of the song I sang was

2. Listen to a story about families

Title .....

## Did you like the story?



3. Say three things you learnt about families

## Families are

• .....

•

4. Make a craft about families - display your craft here

5.	Complete	an activity	about	families

The Activity I played was



### **Insects Award**

1. Listen to a book about insects

Title Did you like the story? 2. Say three things you learned about insects Insects are 3. Play an action game about insects

The name of the game I played was

.....

4. M	4. Make an insect craft – display your craft here					